

Visual Identity Guidelines

# **CONTENTS**

3 Introduction

12 Email Signature

4 Logo

13 Imagery

4 Seal

14 Graphic Elements

10 Colors

15 Sample Collateral

11 Typography

# Introduction

This style guide serves as a blueprint for the design of collateral materials, including all marketing and communications for Portland Public Schools (PPS).

To ensure that PPS's brand recognition and vision is executed consistently across all mediums, it is important to follow each of these guidelines.

# **LOGO**

Our PPS logo is not only the most important asset of our brand identity, it tells a story and gives light to the colors we use on our marketing collateral. The PPS logo is comprised of the seal and the logotype. It is important to follow the styles, variations and colors shown in this manual, with no exceptions.

# **Main Logo**





# **Stacked Logo**





# **Horizontal Logo**





### **Clear Space**

Give the logo a margin of white space that is 0.5". Apply this margin to all sides of the logo.



### **Minimum Size**

1" Is the minimum advised height for PPS Logo.



### **Incorrect Usage**



LOGO SHOULD NEVER APPEAR PIXELATED (BLURRY)



DO NOT MODIFY SEAL LOGOTYPE SHOULD NEVER BE ALTERED



DO NOT SKEW. MAKE SURE LOGO STAYS PROPORTIONATE

# **SEAL**

**Main Seal** 



**Reverse Seal** 



**Pride Seal** 



# **Clear Space**

As a rule of thumb, give the logo a margin of white space that is the width of the P from "PPS". Apply this margin to all sides of the logo. Check if the logo is stretched in any way – the width and the height should always be the same length.



### **Minimum Size**

1" Is the minimum advised height for seal.



# **Incorrect Usage**



DO NOT SKEW



DO NOT ALTER COLOR



DO NOT ROTATE



DO NOT TAKE APART

# **Leadership Logo**



# **Department Logo**

(District office building use only)




# **COLORS**

### **Primary Color**

#### **Blueberry**

**PANTONE:** PMS 7462 **CMYK:** 100, 72, 20, 5

**RGB:** 1, 83, 139 **HEX:** #00538b



#### **Deep Blueberry**

**CMYK:** 96, 80, 38, 29

**RGB:** 29,57, 92 **HEX:** #1d395c



### **Secondary Colors**

#### Slate

**PANTONE:** PMS 5425

**RGB:** 124, 153, 171

**HEX:** #7c99ab

# **PANTONE:** P 108-6

**CMYK:** 53, 29, 25, 0

### Mint

**PANTONE: PMS 329** 

**CMYK:** 100, 31, 60, 27

**RGB:** 0, 104, 97 Hex: #006861



#### Gold

**PANTONE: PMS 7548** 

**CMYK:** 0, 22, 100, 0

**RGB:** 255, 200, 0

**HEX:** #ffc800



#BCCBD5

#DEE7EC

### District office building use only.

#### **Boardroom Blue**

**PANTONE:** Cool Gray 11

**CMYK:** 69, 59, 52, 33

**RGB:** 75, 79, 85 **HEX:** #4b4f55



# **TYPOGRAPHY**

**Avenir Next** 

# ABCDEFGHIJKLMN OPQRSTUVWXYZ

abcdefghijklmn opqrstuvwxyz **Roboto Flex** 

# ABCDEFGHIJKLMN OPQRSTUVWXYZ

abcdefghijklmn opqrstuvwxyz

Museo Slab

# ABCDEFGHIJKLMN OPQRSTUVWXYZ

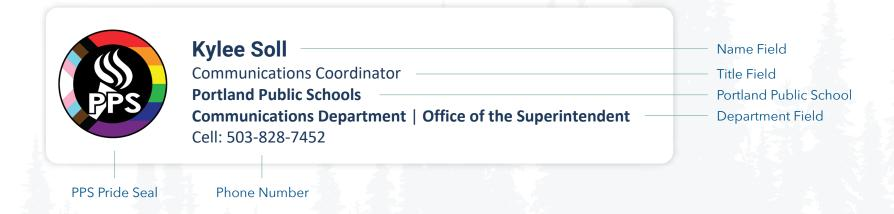
abcdefghijklmn opqrstuvwxyz **Roboto Slab** 

# ABCDEFGHIJKLMN OPQRSTUVWXYZ

abcdefghijklmn opqrstuvwxyz

# **EMAIL SIGNATURE**





# **IMAGERY**

Images that represent PPS are meant to showcase the values of our school district. Images show not only the joyful learning experiences of our students, but also the inclusivity and vibrant environment that our students learn in.









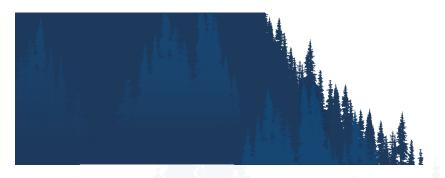


# **GRAPHIC ELEMENTS**

### **Masthead**



### **Forest Gradient**



### Arch




# **Forest Arch**




# **SAMPLE COLLATERAL**

# **Report Cover**



# **Letter Head Template**



### **PPT Presentation**














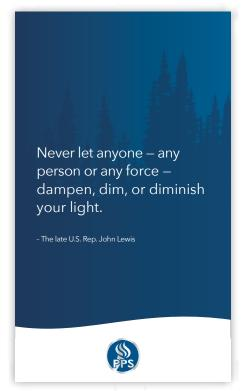






# **Social Media Templates**

Social media templates are available in the following sizes:



Hight for what you beleive in the protection of our Earth









1080x1920



1640x924



1600x900



1500x500

1800x1800

# **Stand-up Banners**







# **Step-and-repeat Banner**



